# PS2.6-12 (12V 2.6Ah)

The rechargeable batteries are lead-lead dioxide systems. The dilute sulfuric acid electrolyte is absorbed by separators and plates and thus immobilized. Should the battery be accidentally overcharged producing hydrogen and oxygen, special one-way valves allow the gases to escape thus avoiding excessive pressure build-up. Otherwise, the battery is completely sealed and is, therefore, maintenance-free, leak proof and usable in any position.



#### **Battery Construction**

Component	Positive plate	Negative plate	Container	Cover	Safety valve	Terminal	Separator	Electrolyte
Raw material	Lead dioxide	Lead	ABS	ABS	Rubber	Copper	Fiberglass	Sulfuric acid

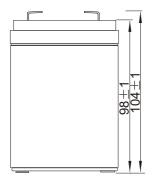
#### **General Features**


- Absorbent Glass Mat (AGM) technology for efficient gas recombination of up to 99% and freedom from electrolyte maintenance or water adding.
- Not restricted for air transport-complies with IATA/ICAO Special Provision A67.
- UL-recognized component.
- Can be mounted in any orientation.
- Computer designed lead, calcium tin alloy grid for high power density.
- · Long service life, float or cyclic applications.
- Maintenance-free operation. ٠
- · Low self discharge.

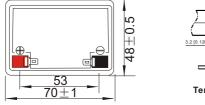
#### **Dimensions and Weight**

Length(mm / inch)	70 / 2.76
Width(mm / inch)	47 / 1.85
Height(mm / inch)	98 / 3.86
Total Height(mm / inch)	104 / 4.1
Approx. Weight(Kg / lbs)	0.75 / 1.64
11 3 ( 3 4 3 4 7	

Weight deviation: ± 5%









Terminal F1

#### **Performance Characteristics**

Nominal Voltage	12V
Number of cell	6
Design Life	5 years
Nominal Capacity 77°F(25°C)	
20 hour rate (0.13A, 10.5V)	2.6A
10 hour rate (0.23A, 10.5V)	2.3Ah
5 hour rate (0.44A, 10.5V)	2.2Ah
1 hour rate (1.7A, 9.6V)	1.7A
Internal Resistance	
Fully Charged battery 77°F(25°C)	$\leq$ 50mOhms
Self-Discharge	
3% of capacity declined per month at 20°C	(average)
Operating Temperature Range	
Discharge	-20~60°C
Charge	-10~60°C
Storage	-20~60°C
Max. Discharge Current 77°F(25°C)	39A(5s)
Short Circuit Current	130A
Charge Methods: Constant Voltage Charge 7	7ºF(25ºC)
Cycle use	2.40-2.45VPC
Maximum charging current	0.78A
Temperature compensation	-30mV/ºC
Standby use	2.23-2.30VPC
Temperature compensation	-20mV/ºC

#### Discharge Constant Current (Amperes at 77°F25°C)

End Point Volts/Cell	5min	10 min	15min	30 min	1h	3h	5h	10h	20h
1.60V	12. 0	7.45	6.05	3.20	1. 80	0.74	0.49	0.25	0.150
1.65V	11.4	7.09	5.79	3.07	1. 73	0.72	0.48	0.25	0.145
1. 70V	10. 7	6.72	5.51	2.94	1.66	0.70	0. 47	0. 24	0. 145
1.75V	10.1	6.34	5.23	2.80	1.58	0.67	0.46	0.24	0. 140
1.80V	9.39	5.96	4.94	2. 65	1.50	0.63	0.44	0.23	0.130

### Discharge Constant Power (Watts at 77°F25°C)

End Point Volts/Cell	5min	10min	15min	30 min	45min	1h	2h	3h	5h
1.60V	22.3	15. 0	11. 7	6.18	4. 30	3.50	2.00	1.48	0.96
1.65V	21.0	14.2	11. 0	5.86	4. 08	3.35	1.95	1.44	0.94
1. 70V	19.6	13.4	10.4	5.55	3.90	3.20	1.90	1.40	0.92
1.75V	18.2	12.5	9.80	5. 22	3.70	3.04	1.83	1. 34	0.90
1.80V	16.9	11.5	9.15	4.90	3.50	2.87	1. 76	1. 32	0.88

(Note)The above characteristics data are average values obtained within three charge/discharge cycles not the mimimum values. All data shall be changed without notice, Acepower reserves the right to explain and update the information contained hereinto.

## ACEPOWER Sealed Lead-Acid Batteries

PS2.6-12 (12V 2.6Ah)

