1W isolated DC-DC converter Fixed input voltage and unregulated single output







FEATURES

- Continuous short-circuit protection
- No-load input current as low as 5mA
- Operating ambient temperature range: -40°C to +105℃
- High efficiency up to 85%
- Compact SMD package
- I/O isolation test voltage 1.5k VDC
- Industry standard pin-out
- IEC62368, UL62368, EN62368 approved



B05_XT-1WR3 series are specially designed for applications where an isolated voltage is required in a distributed power supply system. They are suitable for: pure digital circuits, low frequency analog circuits, relay-driven circuits and data switching circuits.

3 years

Selection	Guide					
		Input Voltage(VDC)	Ou	utput	Full Load	Capacitive
Certification	Part No.	Nominal (Range)	Vollage		Efficiency(%) Min./Typ.	Load(µF) Max.
	B0503XT-1WR3		3.3	303/30	70/74	2400
	B0505XT-1WR3		5	200/20	78/82	2400
LII /OF /OP	B0509XT-1WR3	5	9	111/12	79/83	1000
UL/CE/CB	B0512XT-1WR3	(4.5-5.5)	12	84/9	79/83	560
	B0515XT-1WR3		15	67/7	79/83	560
	B0524XT-1WR3		24	42/4	81/85	220

Input Specifications							
Item	Operating Condition	ons	Min.	Тур.	Max.	Unit	
Input Current (full load / no-load)		3.3VDC/5VDC output		270/5	286/10		
	5VDC input	9VDC/12VDC output		241/12	254/20	mA	
		15VDC/24VDC output		241/18	254/30		
Reflected Ripple Current*		·		15		mA	
Surge Voltage (1sec. max.)	5VDC input		-0.7	-	9	VDC	
Input Filter				Capaci	ance filter		
Hot Plug			Unavailable				
Note: * Refer to DC-DC Converter	Application Notes for deta	ailed description of reflected ripple cur	rent test meth	od.			

Output Specificati	ons						
Item	Operating Conditio	Operating Conditions			Max.	Unit	
Voltage Accuracy			See	output regulo	ation curve (F	g. 1)	
Linear Regulation	Input voltage	3.3VDC output			1.5	0/	
	change: ±1%	Other outputs			1.2	- %	
		3.3VDC output		15	20		
		5VDC output		10	15		
Load Dogulation	10%-100% load	9VDC output		8	10		
Load Regulation	10%-100% lodd	12VDC output		7	10	%	
		15VDC output		6	10	1	
		24VDC output		5	10	1	

MORNSUN®

MORNSUN GUANGZHOU SCIENCE & TECHNOLOGY CO.,LTD.

Ripple & Noise*	20MHz bandwidth	Other outputs		30	75	mVp-p
	24VDC output			50	100	πνρ-ρ
Temperature Coefficient	Full load		±0.02		%/℃	
Short-circuit Protection C				Continuous,	self-recovery	
					•	

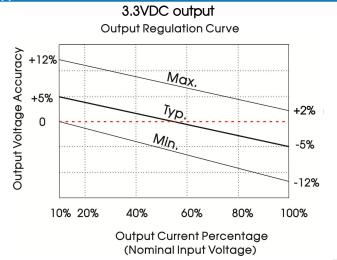
Note: *The "parallel cable" method is used for Ripple and Noise test, please refer to DC-DC Converter Application Notes for specific information.

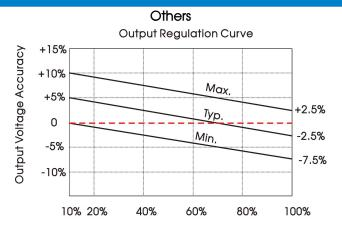
Item	Operating Condit	Min.	Тур.	Max.	Unit	
Isolation	Input-output Elect a leakage current	ric Strength Test for 1 minute with of 1mA max.	1500		-	VDC
Insulation Resistance	Input-output resist	ance at 500VDC	1000			ΜΩ
Isolation Capacitance	Input-output capa		20		pF	
Operating Temperature	Derating when op (see Fig. 2)	-40		105		
Storage Temperature					125	l °c
One Transport of Dis	T 05°0	3.3VDC output		25	-	
Case Temperature Rise	Ta=25°C	Other outputs		15	-	
Storage Humidity	Non-condensing		-		95	%RH
Reflow Soldering Temperature			Peak temp.: over 217°C.	≤245° C, max	imum duratio	n time≤60s
Switching Frequency	Full load, nominal	input voltage		270		KHz
MTBF	MIL-HDBK-217F@25℃		3500		-	K hours
Moisture Sensitivity Level (MSL)	IPC/JEDEC J-STD-0	Level 1				

Mechanical Specifications							
Case Material	Black plastic; flame-retardant and heat-resistant (UL94 V-0)						
Dimensions	13.20 x 11.40 x 7.25 mm						
Weight	1.4g(Typ.)						
Cooling methods	Free air convection						

Electromagnetic Compatibility (EMC)								
Facilities	CE	CISPR32/EN55032 CLASS B (see Fig. 4 for recommended circuit)						
Emissions	RE	CISPR32/EN55032 CLASS B (see Fig. 4 for recommended circuit)						
Immunity	ESD	IEC/EN61000-4-2 Air ±8kV , Contact ±4kV perf. Criteria B						

Typical Characteristic Curves



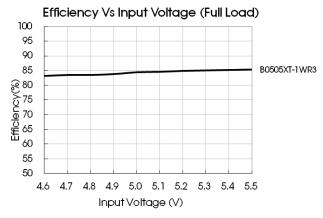


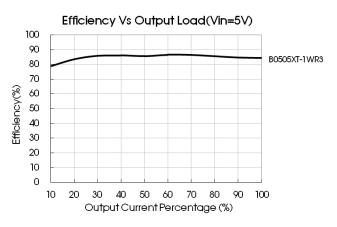
Output Current Percentage (Nominal Input Voltage)

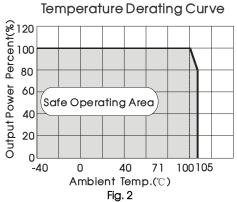
Fig. 1

MORNSUN®

MORNSUN GUANGZHOU SCIENCE & TECHNOLOGY CO.,LTD.





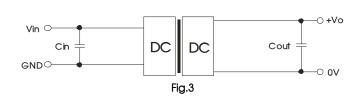


Design Reference

1. Typical application circuit

Input and/or output ripple can be further reduced, by connecting a filter capacitor from the input and/or output terminals to ground as shown in Fig. 3.

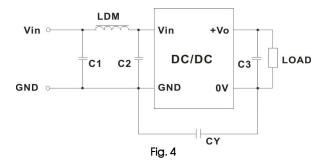
Choosing suitable filter capacitor values is very important for a smooth operation of the modules, particularly to avoid start-up problems caused by capacitor values that are too high. For recommended input and output capacitor values refer to Table 1.



Recomme	ended capacitiv	e load	l value tab	le (lable	I)

Vin(VDC)	Cin(µF)	Vo (VDC)	Cout(µF)
		3.3/5	10
		9	4.7
5	4.7	12	2.2
		15	1
		24	0.47

2.EMC (CLASS B) compliance circuit



EMC recommended circuit value table (Table 2)

	Output	voltage(VDC)	3.3/5/9	12/15/24			
		C1/C2	4.7µF /25V	4.7µF /25V			
Input voltage 5VDC	EMI	CY		1nF/2KVDC HEC C1206X102K202T JOHANSON 202R18W102KV4E			
		C3	Refer	to the Cout in table 1			
		LDM	6.8µH	6.8µH			

Note: In the case of actual use, the requirements for EMI are high, it is subject to CY.

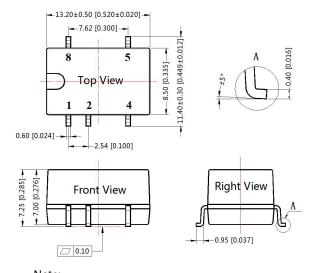
3. For additional information please refer to DC-DC converter application notes on www.mornsun-power.com.

Dimensions and Recommended Layout





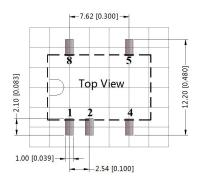




Note:

Unit: mm[inch]

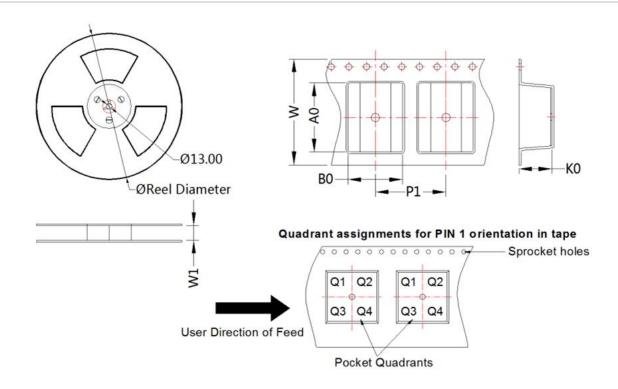
Pin section tolerances: ±0.10[±0.004] General tolerances: ±0.25[±0.010]



Note: Grid 2.54*2.54mm

Pin-Out						
Pin	Function					
1	GND					
2	Vin					
4	OV					
5	+Vo					
8	NC					

NC: Pin to be isolated from circuitry



Device	Package Type	Pin	SPQ	Reel Diameter (mm)	Reel Width W1 (mm)	A0 (mm)	B0 (mm)	K0 (mm)	P1 (mm)	W (mm)	Pin1 Quadrant
B05_XT-1WR3	SMD	5	500	330.0	24.5	13.4	11.7	7.5	16.0	24.0	Q1

Notes:

- For additional information on Product Packaging please refer to www.mornsun-power.com. Tube Packaging bag number: 58210024, Roll Packaging bag number: 58200054;
- If the product is not operated within the required load range, the product performance cannot be guaranteed to comply with all parameters in the datasheet;
- 3. The maximum capacitive load offered were tested at input voltage range and full load;
- 4. Unless otherwise specified, parameters in this datasheet were measured under the conditions of Ta=25°C, humidity<75%RH with nominal input voltage and rated output load;
- All index testing methods in this datasheet are based on our company corporate standards;
- 6. We can provide product customization service, please contact our technicians directly for specific information;
- 7. Products are related to laws and regulations: see "Features" and "EMC";
- 8. Our products shall be classified according to ISO14001 and related environmental laws and regulations, and shall be handled by qualified units.

MORNSUN Guangzhou Science & Technology Co., Ltd.

Address: No. 5, Kehui St. 1, Kehui Development Center, Science Ave., Guangzhou Science City, Huangpu District, Guangzhou, P. R. China Tel: 86-20-38601850 Fax: 86-20-38601272 E-mail: info@mornsun.cn www.mornsun-power.com