LW26-63 2POLE(MAINS-OFF-STANDBY)

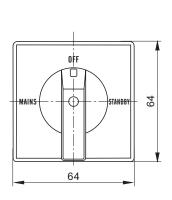
Technical parameters:

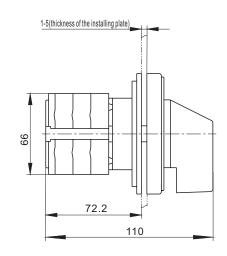
٧	660/690		
А	63	63	
V	240	440	
Α	63	63	
Α	57	57	
А	57	57	
Α	36	36	
Α	15	15	
Α			
Α			
KW	15/10	30/18.5	
KW	18.5	30	
KW	11/6	18.5/11	
KW	5.5/2.4	7.5/4	
	A V V A A A A A A A A A KW KW KW	A 63 V 240 A 63 A 57 A 57 A 36 A 15 A A KW 15/10 8 KW 18.5 KW 11/6	

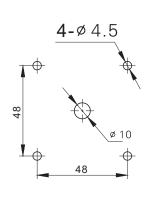


Re1: Neutral
Re2: The power under: AC-23A, AC-3, AC-4 are in three phase three poles, and the denominator represents the power under single phase two poles.

Dimensions and installation:(mm)







Contact diagram:

