



## Features:

- Universal AC input/Full range
- Protections: Short circuit / Overload / Over voltage
- Cooling by free air convection
- Can be installed on DIN rail TS-35/7.5 or 15
- Isolation class  $\scriptstyle \rm II$
- LED indicator for power on
- 100% full load burn-in test
- 3 years warranty

## **SPECIFICATION**



MODEL		DR-30-5	DR-30-12	DR-30-15	DR-30-24	
ОИТРИТ	DC VOLTAGE	5V	12V	15V	24V	
	RATED CURRENT	3A	2A	2A	1.5A	
	CURRENT RANGE	0~3A	0~2A	0~2A	0 ~ 1.5A	
	RATED POWER	15W	24W	30W	36W	
	RIPPLE & NOISE (max.) Note.2	80mVp-p	120mVp-p	120mVp-p	150mVp-p	
	VOLTAGE ADJ. RANGE	4.75 ~ 5.5V	10.8 ~ 13.2V	13.5 ~ 16.5V	21.6 ~ 26.4V	
	VOLTAGE TOLERANCE Note.3	±2.0%	±1.0%	±1.0%	±1.0%	
	LINE REGULATION	±1.0%	±1.0%	±1.0%	±1.0%	
	LOAD REGULATION	±1.0%	±1.0%	±1.0%	±1.0%	
	SETUP, RISE TIME	100ms, 30ms/230VAC 100ms, 30ms/115VAC at full load				
	HOLD UP TIME (Typ.)	100ms/230VAC 21ms/115VAC at full load				
INPUT	VOLTAGE RANGE	85 ~ 264VAC 120 ~ 370VDC				
	FREQUENCY RANGE	47 ~ 63Hz				
	EFFICIENCY (Typ.)	74%	81%	82%	83%	
	AC CURRENT (Typ.)	0.88A/115VAC 0.48A/230VAC				
	INRUSH CURRENT (Typ.)	COLD START 15A/115VAC 30A/230VAC				
	OVERLOAD	105 ~ 160% rated output power				
PROTECTION		Protection type: Constant current limiting, recovers automatically after fault condition is removed				
	OVER VOLTAGE	5.75 ~ 6.75V	13.8 ~ 16.2V	17.25 ~ 20.25V	27.6 ~ 32.4V	
		Protection type: Shut down o/p voltage, re-power on to recover				
ENVIRONMENT	WORKING TEMP.	-20 ~ +60°C (Refer to output load derating curve)				
	WORKING HUMIDITY	20 ~ 90% RH non-condensing				
	STORAGE TEMP., HUMIDITY	-40 ~ +85°C, 10 ~ 95% RH				
	TEMP. COEFFICIENT	±0.03%/°C (0~50°C)				
	VIBRATION	10 ~ 500Hz, 2G 10min./1cycle, period for 60min. each along X, Y, Z axes; Mounting: Compliance to IEC60068-2-6				
SAFETY & EMC (Note 4)	SAFETY STANDARDS	UL60950-1, TUV EN60950-1 approved, Design refer to EN50178				
	WITHSTAND VOLTAGE	I/P-O/P:3KVAC				
	ISOLATION RESISTANCE	I/P-O/P:100M Ohms/500VDC				
	EMI CONDUCTION & RADIATION	Compliance to EN55011,EN55022 (CISPR22) Class B				
	HARMONIC CURRENT	Compliance to EN61000-3-2,-3				
	EMS IMMUNITY	Compliance to EN61000-4-2, 3, 4, 5, 6, 8, 11, ENV50204, EN55024, EN61000-6-2, EN61204-3, heavy industry level, criteria A				
OTHERS	MTBF	441.5K hrs min. MIL-HDBK-217F (25°C)				
	DIMENSION	78*93*56mm (W*H*D)				
	PACKING	0.27Kg; 48pcs/14Kg/1.02CUFT				
NOTE	<ul><li>2. Ripple &amp; noise are measure</li><li>3. Tolerance : includes set up</li></ul>	s NOT specially mentioned are measured at 230VAC input, rated load and 25°C of ambient temperature.  e are measured at 20MHz of bandwidth by using a 12" twisted pair-wire terminated with a 0.1uf & 47uf parallel capacitor.  cludes set up tolerance, line regulation and load regulation.  pply is considered a component which will be installed into a final equipment. The final equipment must be re-confirmed that it still meets  s.				

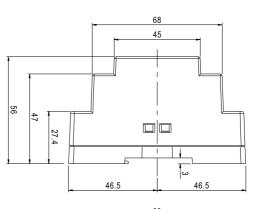


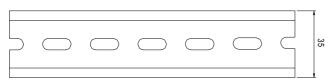
## ■ Mechanical Specification

Case No. 918B Unit:mm

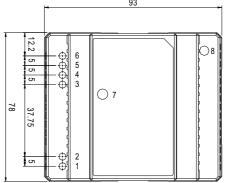


· ·						
Pin No.	Assignment	Pin No.	Assignment			
1	AC/N	5,6	-V			
2	AC/L	7	LED			
3,4	+V	8	+V ADJ.			

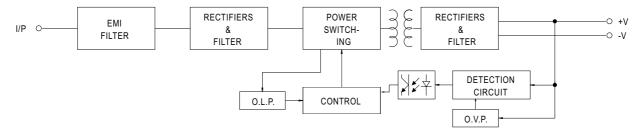




ADMISSIBLE DIN-RAIL:TS35/7.5 OR TS35/15



## **■** Block Diagram



## ■ Derating Curve

# 100 80 60 40 20 -20 0 10 20 30 40 50 60 70 (VERTICAL) AMBIENT TEMPERATURE (°C)

### ■ Output Derating VS Input Voltage

