Power PCB Relay

- Creepage distance of 8.0 mm (0.31) min. between coil and contact.
- Dual-winding latching type available.
- Plug-in and quick-connect terminals available (see G2R-S(S) data sheet).
- High sensitivity (360 mW) and high capacity (16 A) types available.
- Highly stable magnetic circuit for latching endurance and excellent resistance to vibration and shock.
- Safety-oriented design assuring high surge resistance: 10,000 V min. between coil and contacts.
- UL, CSA approved, marked with CE.















Ordering Information

To order: Select the part number and add the desired coil voltage rating (e.g., G2R-14-DC12).

■ Non-Latching

1-Pole - PCB Types

Туре	Contact material	Contact form	Construction	Model
General purpose	Ag alloy	SPDT	Semi-sealed	G2R-1
			Sealed	G2R-14
		SPST-NO	Semi-sealed	G2R-1A
			Sealed	G2R-1A4
High-capacity		SPDT	Semi-sealed	G2R-1-E
		SPST-NO		G2R-1A-E
High-sensitivity		SPDT		G2R-1-H
			Sealed	G2R-14-H
		SPST-NO	Semi-sealed	G2R-1A-H
			Sealed	G2R-1A4-H

1-Pole - Quick-connect Types

Туре	Contact material	Contact form	Terminal	Model
Upper-mount bracket	Ag alloy	SPDT	Quick connect	G2R-1-T
		SPST-NO		G2R-1A-T

2-Pole - PCB Types

Туре	Contact material	Contact form	Construction	Model
General purpose	Ag alloy	DPDT	Semi-sealed	G2R-2
			Sealed	G2R-24
		DPST-NO	Semi-sealed	G2R-2A
			Sealed	G2R-2A4
High sensitivity		DPDT	Semi-sealed	G2R-2-H
			Sealed	G2R-24-H
		DPST-NO	Semi-sealed	G2R-2A-H
			Sealed	G2R-2A4-H

Note: 1. Bifurcated button available.

- 2. For individual product agency approvals consult factory.
- 3. Class B coil insulation available.
- 4. CE mark only on quick connect types.

■ Latching

Туре	Contact form	Construction	Model
Dual coil latching	SPDT	Semi-sealed	G2RK-1
	SPST-NO		G2RK-1A
	DPDT		G2RK-2
	DPST-NO		G2RK-2A

Specifications

■ Contact Data

Non-latching general purpose and upper-mount bracket.

Load	1-pc	ole type	2-pole type		
	Resistive load Inductive load (p.f. = 1) (p.f. = 0.4) (L/R = 7 ms		Resistive load (p.f. = 1)	Inductive load (p.f. = 0.4) (L/R = 7 ms)	
Rated load	10 A at 250 VAC 10 A at 30 VDC	7.5 A at 250 VAC 5 A at 30 VDC			
Contact material	Ag-Alloy	•		•	
Carry current	10 A		5 A		
Max. operating voltage	380 VAC, 125 VDC		-		
Max. operating current	10 A		5 A		
Max. switching capacity	2,500 VA, 300 W	1,875 VA, 150 W	1,250 VA, 150 W	500 VA, 90 W	
Min permissible load	100 mA, 5 VDC	·	10 mA, 5 VDC		

Non-latching high capacity 1-pole type

Load	Resistive load (p.f. = 1)	Inductive load (p.f. = 0.4) (L/R = 7 ms)
Rated load	16 A at 250 VAC 16 A at 30 VDC	8 A at 250 VAC 8 A at 30 VDC
Contact material	Ag-Alloy	
Carry current	16 A	
Max. operating voltage	380 VAC, 125 VDC	
Max. operating current	16 A	
Max. switching capacity	4,000 VA, 480 W	2,000 VA, 240 W
Min. permissible load	100 mA, 5 VDC	

Non-latching high-sensitivity

Load	1-pole t	уре	2-po	le type	
	Resistive load (p.f. = 1)	Inductive load (p.f. = 0.4) (L/R = 7 ms)	Resistive load (p.f. = 1)	Inductive load (p.f. = 0.4) (L/R = 7 ms)	
Rated load	5 A at 250 VAC 5 A at 30 VDC	2 A at 250 VAC 3 A at 30 VDC	3 A at 250 VAC 1 A at 250 VAC 3 A at 30 VDC 1.50 A at 30 VDC		
Contact material	Ag-Alloy				
Carry current	5 A		3 A		
Max. operating voltage	380 VAC, 125 VDC				
Max. operating current	5 A		3 A		
Max. switching capacity	1,250 VA, 150 W	500 VA, 90 W	750 VA, 90 W	250 VA, 45 W	
Min permissible load	100 mA, 5 VDC		10 mA, 5 VDC		

Latching

Load	1-pc	ole type	2-pole type		
	Resistive load Inductive load (p.f. = 1) (p.f. = 0.4) (L/R = 7 ms)		Resistive load (p.f. = 1)	Inductive load (p.f. = 0.4) (L/R = 7 ms)	
Rated load	5 A at 250 VAC 5 A at 30 VDC	3.50 A at 250 VAC 2.50 A at 30 VDC	3 A at 250 VAC 3 A at 30 VDC	1.50 A at 250 VAC 2 A at 30 VDC	
Contact material	Ag-Alloy	•	•		
Carry current	5 A		3 A		
Max. operating voltage	380 VAC, 125 VDC				
Max. operating current	5 A		3 A		
Max. switching capacity	1,250 VA, 150 W	875 VA, 75 W	750 VA, 90 W 375 VA, 60 W		
Min permissible load	100 mA, 5 VDC 10 mA, 5 VDC			•	

Note: 1. P standard: $\lambda_{50} = 0.10 \text{ x } 10^{-6}$ operation. 2. For individual product agency approvals consult factory.

■ Coil Data

Non-latching DC coil

Rated voltage (VDC)	Rated current (mA)	Coil resistance	Coil inductance (ref. value) (H)		Pick-up voltage	Dropout voltage	Maximum voltage	Power consumption
		(Ω)	Armature OFF	Armature ON	% of rated voltage			(mW)
3	176	17	0.07	0.14	70% max.	15% min.	110% max.	Approx. 530
5	106	47	0.20	0.39			at 70° C	
6	88.20	68	0.28	0.55			(158° F)	
12	43.60	275	1.15	2.29				
24	21.80	1,100	4.27	8.55				
48	11.50	4,170	13.86	22.71				
100	5.30	18,860	67.20	93.20	1			
110	4.80	22,900	81.50	110.60]			

Non-latching AC coil

Rated voltage (VAC)	Rated current (mA)	Coil resistance	Coil inductance (ref. value) (H)		Pick-up voltage	Dropout voltage	Maximum voltage	Power consumption
		(Ω)	Armature OFF	Armature ON	% of rated voltage			(VA)
6	150	16	0.05	0.10	80% max.	30% min.	110% max.	Approx. 0.9
12	75	65	0.19	0.39			at 70° C	
24	37.50	260	0.81	1.55			(158° F)	
50	18	1,130	3.25	6.73				
110	10.60	4,600	13.34	26.84				
120	7.50	6,500	21	42				
220	5.30	22,000	51.30	102	1			
240	3.80	30,000	65.50	131				

Non-latching high-sensitivity DC coil

Rated voltage (VDC)	Rated current (mA)	Coil resistance	Coil inductance (ref. value) (H)		Pick-up voltage	Dropout voltage	Maximum voltage	Power consumption
		(Ω)	Armature OFF	Armature ON	% of rated voltage			(mW)
3	120	25	0.13	0.26	70% max.	15% min.	110% max.	Approx. 360
5	71.40	70	0.37	0.75			at 70° C	
6	60	100	0.63	1.07			(158° F)	
12	30	400	2.14	4.27				
24	15	1,600	7.80	15.60	1			
48	7.50	6,400	31.20	62.40	1			

Latching dual coil type - Set coil

Rated voltage (VDC)	Rated current (mA)	Coil resistance	Coil inductance (ref. value) (H)		Pick-up voltage	Dropout voltage	Maximum voltage	Power consumption
		(Ω)	Armature OFF	Armature ON	% of rated voltage			(mW)
3	227	10.80	0.026	0.052	70% max.	70% max.	110% max.	Approx. 850
5	167	30	0.073	0.146			at 70° C (158° F)	
6	138	43.50	0.104	0.208	1			
12	70.60	170	0.42	0.83				
24	34.60	694	1.74	3.43				

Latching dual coil type - Reset coil

Rated voltage (VDC)	Rated current (mA)	Coil resistance	Coil inductance (ref. value) (H)		Pick-up voltage	Dropout voltage	Maximum voltage	Power consumption
		(Ω)	Armature OFF	Armature ON	% of rated voltage		(mW)	
3	200	15	0.001	0.002	70% max.	70% max.	110% max.	Approx. 600
5	119	42	0.003	0.006			at 70° C (158° F)	
6	100	60	0.005	0.009				
12	50	240	0.018	0.036				
24	25	960	0.079	0.148				

Note: 1. The rated current and coil resistance are measured at a coil temperature of 23°C (73°F) with a tolerance of ±10%.

■ Characteristics

Item		Non-latching	Latching		
Contact resistance		100 mΩ			
Operate (set) time		15 ms. max.	20 ms max.		
Release (reset) time		AC: 10 ms max.; DC: 5 ms max.	20 ms max.		
Bounce time	Operate		Mean value approx. 3 ms		
	Release		Mean value approx. 8 ms		
Operating frequency Mechanical		18,000 operations/hour			
	Electrical	1,800 operations/hour (under rated load)			
Insulation resistance		1,000 MΩ min. (at 500 VDC)			
Dielectric strength		5,000 VAC, 50/60 Hz for 1 minute between coil and contacts			
		1,000 VAC, 50/60 Hz for 1 minute across contacts of same pole			
		3,000 VAC, 50/60 Hz for 1 minute between contact sets, 2-pole non-latching			
		1,000 VAC, 50/60 Hz for 1 minute between set and reset coils of dual coil latching			
Vibration	Mechanical durability	10 to 55 Hz; 1.50 mm (0.06) double amplitude			
	Malfunction durability	10 to 55 Hz; 1.50 mm (0.06) double amplitude	(0.06) double amplitude		
Shock	Mechanical durability	1,000 m/s ² (approx. 100G)			
	Malfunction durability	200 m/s ² (approx. 20 G) when energized 100 m/s ² (approx. 10 G) when de-energized	500 m/s ² (approx. 50 G) at set 100 m/s ² (approx. 10 G) at reset		
Ambient temperature		-40 to 70° C (-40 to 158° F)			
Humidity		35% to 85% RH			
Service life	Mechanical	AC: 10,000,000 operations min. DC: 20,000,000 operations min. (at 18,000 operations/hour)	10,000,000 operations min. (at 18,000 operations/hour)		
	Electrical	See "Characteristics Data"			
Weight		Approx. 17 g (0.60 oz.)	Approx. 17 g (0.60 oz.)		

Note: Data shown are of initial value.

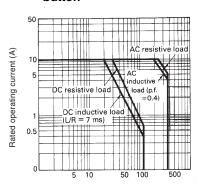
^{2.} The operating characteristics are measured at a coil temperature of 23° C (73° F).

■ Characteristic Data

Maximum Switching Capacity - Non-latching Types

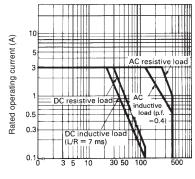
PCB: Single-pole general purpose Semi-sealed

Quick-connect: Single-pole single button



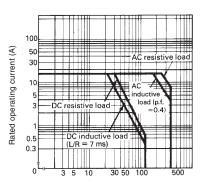
Rated operating voltage (V)

PCB: Two-pole high sensitivity



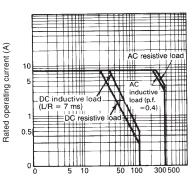
Rated operating voltage (V)

High capacity



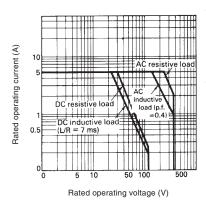
Rated operating voltage (V)

PCB: Single-pole general purpose



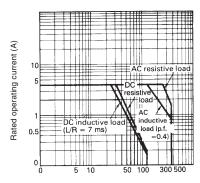
Rated operating voltage (V)

PCB: Single-pole high sensitivity Two-pole general purpose



PCB: Two-pole general purpose

Sealed



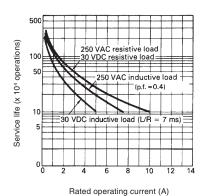
Rated operating voltage (V)

Electrical Service Life - Non-latching Types

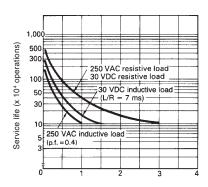
PCB: Single-pole general purpose

Semi-sealed

Quick-connect: Single-pole single button

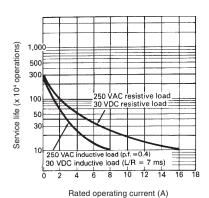


PCB: Two-pole high sensitivity

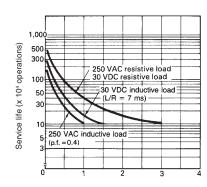


Rated operating current (A)

High capacity

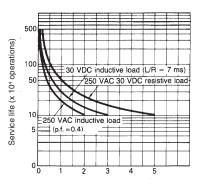


PCB: Single-pole general purpose Sealed



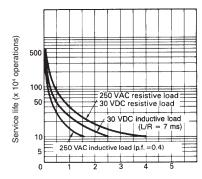
Rated operating current (A)

PCB: Single-pole high sensitivity Two-pole general purpose



Rated operating current (A)

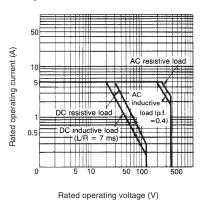
PCB: Two-pole general purpose Sealed



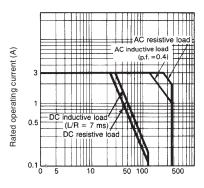
Rated operating current (A)

Maximum Switching Capacity - Latching Types

One pole



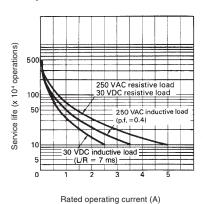
Two-pole



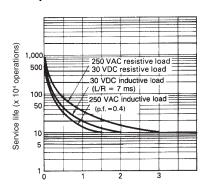
Rated operating voltage (V)

Electrical Service Life - Latching Types

One pole



Two-pole



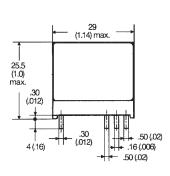
Rated operating current (A)

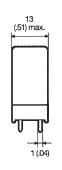
Dimensions

Unit: mm (inch)

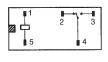
■ Non-latching

PCB Terminal: SPDT, general purpose & high sensitivity

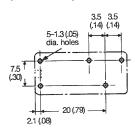




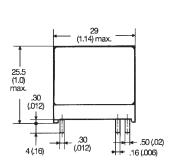
Terminal arrangement/ Internal connections (Bottom view)




Mounting holes (Bottom view)

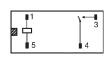


PCB Terminal: SPST-NO, general purpose & high sensitivity



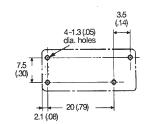


Terminal arrangement/ Internal connections (Bottom view)



Mounting holes

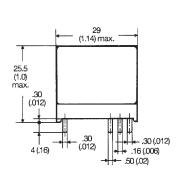
(Bottom view)

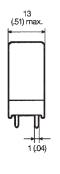


Note: 1. Indicate mounting orientation marks.

2. A tolerance of ± 0.10 (0.004) applies to the above dimensions.

PCB Terminal: SPDT, high capacity

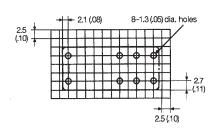




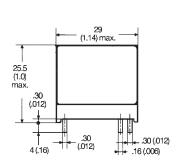
Terminal arrangement/ Internal connections (Bottom view)

Mounting holes

(Bottom view)

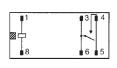


PCB Terminal: SPST-NO, high capacity



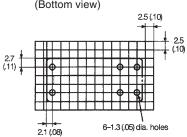


Terminal arrangement/ Internal connections (Bottom view)

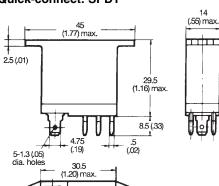


Mounting holes

(Bottom view)

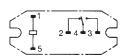


Quick-connect: SPDT



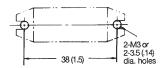
17.4 (.69)

Terminal arrangement/ Internal connections (Bottom view)



Mounting holes

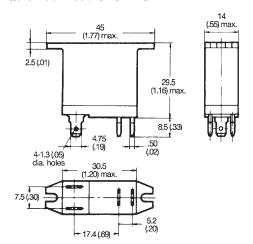
(Bottom view)



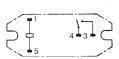
Note: 1. Indicate mounting orientation marks.

2. A tolerance of ± 0.10 (0.004) applies to the above dimensions.

Quick-connect: SPST-NO

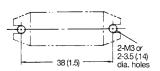


Terminal arrangement/ Internal connections (Bottom view)

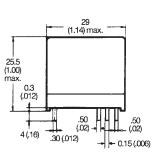


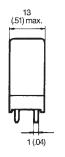
Mounting holes

(Bottom view)

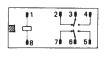


PCB Terminal: DPDT, general purpose & high sensitivity



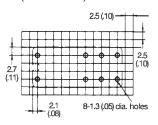


Terminal arrangement/ Internal connections (Bottom view)

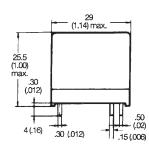


Mounting holes

(Bottom view)



PCB Terminal: DPST-NO, general purpose & high sensitivity



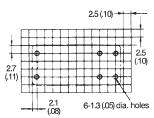


Terminal arrangement/ Internal connections (Bottom view)



Mounting holes

(Bottom view)

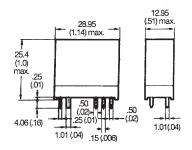


Note: 1. Indicate mounting orientation marks.

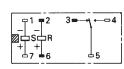
2. A tolerance of ± 0.10 (0.004) applies to the above dimensions.

■ Latching

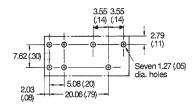
SPDT, Dual coil latching G2RK-1



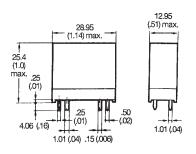
Dual coil



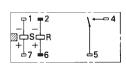
Dual coil



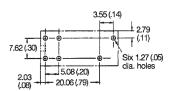
SPST-NO, Dual coil latching G2RK-1A



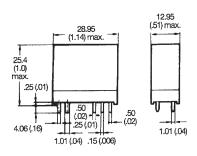
Dual coil



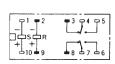
Dual coil



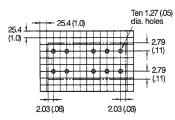
DPDT, Dual coil latching G2RK-2



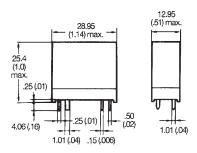
Dual coil



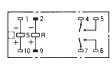
Dual coil



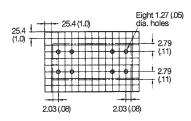
DPST-NO, Dual coil latching G2RK-2A



Dual coil



Dual coil



- cate mounting orientation marks.
 A tolerance of ±0.10 (0.004) applies to the above dimensions. Note: 1.

■ Approvals

UL (File No. E41643)/ CSA (File No. 31928)

Туре	Contact form	Coil rating	Contact ratings
G2R-1	SPDT	3 to 110 VDC	10 A, 30 VDC (Resistive)
G2R-14		3 to 240 VDC	10 A, 250 VAC (General purpose)
G2R-1-H			10 A, 277 VAC (General purpose)
G2R-14-H			TV-3, 120 VAC (NO contact)
G2R-1-T			360 WT, 120 VAC (Tungsten)
G2R-1A	SPST-NO		1/3 HP, 125 VAC (NO contact)
G2R-1A4			1/2 HP, 250 VAC (NO contact)
G2R-1A-H			1/2 HP, 277 VAC (NO contact)
G2R-1A4-H			TV-8, 120 VAC (NO contact, ASI contacts)
G2R-1A-T			B300 (Pilot duty)
G2R-1-E	SPDT	3 to 110 VDC	20 A, 277 VAC (General purpose)
		3 to 240 VAC	16 A, 30 VDC (Resistive)
			16 A, 250 VAC (General purpose)
			360 WT, 120 VAC (Tungsten)
G2R-1A-E	SPST-NO		TV-3, 120 VAC (NO contact)
			1/2 HP, 240 VAC
			1 HP, 240 VAC
			TV-8, 120 VAC (No contact, ASI contacts)
G2R-2	DPDT	3 to 110 VDC	10 A, 30 VDC (Resistive)
G2R-24		3 to 240 VAC	10 A, 277 VAC (General purpose)
G2R-2-H			5 A, 250 VAC (General purpose)
G2R-24-H			TV-3, 120 VAC (NO contact)
G2R-2-A			1/6 HP, 120 VAC
G2R-2A4			1/3 HP, 240 VAC
G2R-2A-H			1/3 HP, 265 VAC
G2R-2A4-H			250 VA, 120 VAC (Pilot duty)
			B300 (Pilot duty)
G2RK-1	SPDT	3 to 24 VDC	10 A, 30 VDC (Resistive)
G2RK-1A	SPST-NO		10 A, 250 VAC (General purpose)
			TV-3 (NO contact)
			1/6 HP, 120 VAC
			1/2 HP, 120 VAC
			A300 (Pilot duty)
G2RK-2	DPDT	3 to 24 VDC	5 A, 30 VDC (Resistive)
G2RK-2A	DPST-NO		5 A, 250 VAC (General purpose)
			TV-3 (NO contact)
			1/6 HP, 120 VAC
			1/3 HP, 240 VAC

Note: 1. The rated values approved by each of the safety standards (e.g., UL and CSA) may be different from the performance characteristics individually defined in this catalog.

^{2.} In the interest of product improvement, specifications are subject to change.

Omron Electronic Components, LLC

Terms and Conditions of Sales

I. GENERAL

- Definitions: The words used herein are defined as follows:
 - Terms: These terms and conditions

Seller: Omron Electronic Components LLC and its subsidiaries

The buyer of Products, including any end user in section III through VI Products and/or services of Seller Buyer: Products: (c) (d)

Including without limitation Including:

- Offer: Acceptance: These Terms are deemed part of all quotations, acknowledgments, invoices, purchase orders and other documents, whether electronic or in writing, relating to the sale of Products by Seller. Seller hereby objects to any Terms proposed in Buyer's purchase order or other documents which are inconsistent with, or in addition to, these
- <u>Distributor</u>: Any distributor shall inform its customer of the contents after and including section III of these Terms.

- Prices: Payment: All prices stated are current, subject to change without notice by Seller. Buyer agrees to pay the price in effect at time of shipment. Payments for Products received are due net 30 days unless otherwise stated in the invoice. Buyer shall have no right to set off any amounts against the amount owing in respect of this invoice.
- Discounts: Cash discounts, if any, will apply only on the net amount of invoices sent to Buyer after deducting transportation charges, taxes and duties, and will be allowed only if (a) the invoice is paid according to Seller's payment terms and (b) Buyer has no past due amounts owing to Seller.
- Interest: Seller, at its option, may charge Buyer 1.5% interest per month or the maximum

- legal rate, whichever is less, on any balance not paid within the stated terms.

 Orders: Seller will accept no order less than 200 U.S. dollars net billing.

 Currencies: If the prices quoted herein are in a currency other than U.S. dollars, Buyer shall make remittance to Seller at the then current exchange rate most favorable to Seller; provided that if remittance is not made when due, Buyer will convert the amount to U.S. dollars at the then current exchange rate most favorable to Seller available during the period between the due date and the date remittance is actually made.
- Governmental Approvals: Buyer shall be responsible for all costs involved in obtaining any government approvals regarding the importation or sale of the Products.
- Taxes: All taxes, duties and other governmental charges (other than general real property and income taxes), including any interest or penalties thereon, imposed directly or indirectly on Seller or required to be collected directly or indirectly by Seller for the manufacture, production, sale, delivery, importation, consumption or use of the Products sold hereunder (including customs duties and sales, excise, use, turnover and license taxes) shall be charged to and remitted by Buyer to Seller.
- Financial: If the financial position of Buyer at any time becomes unsatisfactory to Seller, Seller reserves the right to stop shipments or require satisfactory security or payment in advance. If Buyer fails to make payment or otherwise comply with these Terms or any related agreement, Seller may (without liability and in addition to other remedies) cancel any unshipped portion of Products sold hereunder and stop any Products in transit until Buyer pays all amounts, including amounts payable hereunder, whether or not then due, which are owing to it by Buyer. Buyer shall in any event remain liable for all unpaid accounts
- Cancellation; Etc.: Orders are not subject to rescheduling or cancellation unless Buyer indemnifies Seller fully against all costs or expenses arising in connection therewith
- Force Majeure: Seller shall not be liable for any delay or failure in delivery resulting from causes beyond its control, including earthquakes, fires, floods, strikes or other labor disputes, shortage of labor or materials, accidents to machinery, acts of sabotage, riots, delay in or lack of transportation or the requirements of any government authority.

11. Shipping: Delivery: Unless otherwise expressly agreed in writing by Seller:

(a) All sales and shipments of Products shall be FOB shipping point (unless otherwise stated in writing by Seller), at which point title to and all risk of loss of the Products shall pass from Seller to Buyer, provided that Seller shall retain a security interest in the Products until the full purchase price is paid by Buyer;

- Delivery and shipping dates are estimates only; and Seller will package Products as it deems proper for protection against normal handling and extra charges apply to special conditions.
- 12. Claims: Any claim by Buyer against Seller for shortage or damage to the Products occurring before delivery to the carrier must be presented in detail in writing to Seller within 30 days of receipt of shipment.

III. PRECAUTIONS

- Suitability: IT IS THE BUYER'S SOLE RESPOINSIBILITY TO ENSURE THAT ANY OMRON PRODUCT IS FIT AND SUFFICIENT FOR USE IN A MOTORIZED VEHICLE APPLICATION. BUYER SHALL BE SOLELY RESPONSIBLE FOR DETERMINING APPLICATION. BUTER SHALL BE SOLELY RESPONSIBLE FOR DETERMINING APPROPRIATENESS OF THE PARTICULAR PRODUCT WITH RESPECT TO THE BUYER'S APPLICATION INCLUDING (A) ELECTRICAL OR ELECTRONIC COMPONENTS, (B) CIRCUITS, (C) SYSTEM ASSEMBLIES, (D) END PRODUCT, (E) SYSTEM, (F) MATERIALS OR SUBSTANCES OR (G) OPERATING ENVIRONMENT. Buyer acknowledges that it alone has determined that the Products will meet their requirements of the intended use in all cases. Buyer must know and observe all prohibitions of use applicable to the Product/s.
- Use with Attention: The followings are some examples of applications for which particular attention must be given. This is not intended to be an exhaustive list of all possible use of any Product, nor to imply that any use listed may be suitable for any Product:
 - Outdoor use, use involving potential chemical contamination or electrical interference
 - Use in consumer Products or any use in significant quantities.

- (c) Energy control systems, combustion systems, railroad systems, aviation systems, medical equipment, amusement machines, vehicles, safety equipment, and installations subject to separate industry or government regulations.
- Systems, machines, and equipment that could present a risk to life or property. Prohibited Use: NEVER USE THE PRODUCT FOR AN APPLICATION INVOLVING SERIOUS RISK TO LIFE OR PROPERTY WITHOUT ENSURING THAT THE SYSTEM AS A WHOLE HAS BEEN DESIGNED TO ADDRESS THE RISKS, AND THAT THE PRODUCT IS PROPERLY RATED AND INSTALLED FOR THE INTENDED USE WITHIN THE OVERALL EQUIPMENT OR SYSTEM.
- Motorized Vehicle Application: USE OF ANY PRODUCT/S FOR A MOTORIZED VEHICLE APPLICATION MUST BE EXPRESSLY STATED IN THE SPECIFICATION BY SELLER.
- Programmable Products: Seller shall not be responsible for the Buyer's programming of a programmable Product.

IV. WARRANTY AND LIMITATION

- Warranty: Seller's exclusive warranty is that the Products will be free from defects in materials and workmanship for a period of twelve months from the date of sale by Seller (or such other period expressed in writing by Seller). SELLER MAKES NO WARRANTY OR REPRESENTATION, EXPRESS OR IMPLIED, ABOUT ALL OTHER WARRANTIES, NON-INFRINGEMENT, MERCHANTABILITY OR FITNESS FOR A PARTICULAR PURPOSE OF THE PRODUCTS.
- Buyer Remedy: Seller's sole obligation hereunder shall be to replace (in the form originally shipped with Buyer responsible for labor charges for removal or replacement thereof) the non-complying Product or, at Seller's election, to repay or credit Buyer an amount equal to the purchase price of the Product; provided that there shall be no liability for Seller or its affiliates unless Seller's analysis confirms that the Products were handled, stored, installed and maintained and not subject to contamination, abuse, misuse or inappropriate modification. Return of any Products by Buyer must be
- approved in writing by Seller before shipment. <u>Limitation on Liability</u>: SELLER AND ITS AFFILIATES SHALL NOT BE LIABLE FOR SPECIAL, INDIRECT, INCIDENTAL OR CONSEQUENTIAL DAMAGES, LOSS OF PROFITS OR PRODUCTION OR COMMERCIAL LOSS IN ANY WAY CONNECTED WITH THE PRODUCTS, WHETHER SUCH CLAIM IS BASED IN CONTRACT WARRANTY, NEGLIGENCE OR STRICT LIABILITY. FURTHER, IN NO EVENT SHALL LIABILITY OF SELLER OR ITS AFFILITATES EXCEED THE INDIVIDUAL PRICE OF THE PRODUCT ON WHICH LIABILITY IS ASSERTED.
- Indemnities: Buyer shall indemnify and hold harmless Seller, its affiliates and its employees from and against all liabilities, losses, claims, costs and expenses (including attorney's fees and expenses) related to any claim, investigation, litigation or proceeding (whether or not Seller is a party) which arises or is alleged to arise from Buyer's acts or omissions under these Terms or in any way with respect to the Products.

V. INFORMATION; ETC.

- Intellectual Property: The intellectual property embodied in the Products is the exclusive property of Seller and its affiliates and Buyer shall not attempt to duplicate it in any way without the written permission of Seller. Buyer (at its own expense) shall indemnify and hold harmless Seller and defend or settle any action brought against Seller to the extent that it is based on a claim that any Product made to Buyer specifications infringed intellectual property rights of another party.
- Property: Confidentiality: Notwithstanding any charges to Buyer for engineering or tooling, all engineering and tooling shall remain the exclusive property of Seller. All information and materials supplied by Seller to Buyer relating to the Products are confidential and proprietary, and Buyer shall limit distribution thereof to its trusted employees and strictly prevent disclosure to any third party.

 Performance Data: Performance data is provided as a guide in determining suitability

and does not constitute a warranty. It may represent the result of Seller's test conditions, and the users must correlate it to actual application requirements.

- Change In Specifications: Product specifications and description may be changed at any time based on improvements or other reasons. It is Seller's practice to change part numbers when published ratings or features are changed, or when significant engineering changes are made. However, some specifications of the Product may be changed without any notice.
- Errors And Omissions: The information on Seller's website or in other documentation has been carefully checked and is believed to be accurate; however, no responsibility is assumed for clerical, typographical or proofreading errors or omissions.
- Export Controls: Buyer shall comply with all applicable laws, regulations and licenses regarding (a) export of the Products or information provided by Seller; (b) sale of Products to forbidden or other proscribed persons or organizations; (c)disclosure to non-citizens of regulated technology or information.

VI. MISCELLANEOUS

- Waiver: No failure or delay by Seller in exercising any right and no course of dealing between Buyer and Seller shall operate as a waiver of rights by Seller.
- Assignment: Buyer may not assign its rights hereunder without Seller's written consent.
- <u>Law</u>: These Terms are governed by Illinois law (without regard to conflict of laws). Federal and state courts in Illinois have exclusive jurisdiction for any dispute hereunder
- Amendment: These Terms constitute the entire agreement between Buyer and Seller relating to the Products, and no provision may be changed or waived unless in writing signed by the parties.
- Severability: If any provision hereof is rendered ineffective or invalid, such provision shall not invalidate any other provision.

Certain Precautions on Specifications and Use

- <u>Suitability for Use</u>. Seller shall not be responsible for conformity with any standards, codes or regulations which apply to the combination of the Product in Buyer's application or use of the Product. At Buyer's request, Seller will probuyer's application or use of the Product. At Buyer's request, seller will provide applicable third party certification documents identifying ratings and limitations of use which apply to the Product. This information by itself is not sufficient for a complete determination of the suitability of the Product in combination with the end product, machine, system, or other application or use. Buyer shall be solely responsible for determining appropriateness of the particular Product with report to Buyer's populations product or overtain. buyer shall be solely responsible to determining applications of the particular Product with respect to Buyer's application, product or system. Buyer shall take application responsibility in all cases but the following is a non-exhaustive list of applications for which particular attention must be given:

 (i) Outdoor use, uses involving potential chemical contamination or electrical interference, or conditions or uses not described in this document.

 - Energy control systems, combustion systems, railroad systems, aviation systems, medical equipment, amusement machines, vehicles, safety equipment, and installations subject to separate industry or government
 - regulations.
 Use in consumer products or any use in significant quantities.
 - Systems, machines and equipment that could present a risk to life or property. Please know and observe all prohibitions of use applicable to this

NEVER USE THE PRODUCT FOR AN APPLICATION INVOLVING SERIOUS RISK TO LIFE OR PROPERTY WITHOUT ENSURING THAT THE SYSTEM AS A WHOLE HAS BEEN DESIGNED TO ADDRESS THE RISKS, AND THAT THE OMRON PRODUCT IS PROPERLY RATED AND INSTALLED FOR THE INTENDED USE WITHIN THE OVERALL EQUIPMENT OR SYSTEM.

- <u>Programmable Products.</u> Seller shall not be responsible for the user's programming of a programmable product, or any consequence thereof. <u>Performance Data.</u> Performance data given in this publication is provided as a guide for the user in determining suitability and does not constitute a warranty. It may represent the result of Seller's test conditions, and the users must
- ranty. It may represent the result of Seller's test conditions, and the users must correlate it to actual application requirements. Actual performance is subject to Seller's Warranty and Limitations of Liability.

 Change in Specifications. Product specifications and accessories may be changed at any time based on improvements and other reasons. It is our practice to change part numbers when published ratings or features are changed or when significant construction changes are made. However, some specifications of the Product may be changed without any notice. When in doubt, special part numbers may be assigned to fix or establish key specifications or your application. Please consult with your Seller representative at any time to confirm actual specifications of purchased Product.

 Errors and Omissions. The information in this publication has been carefully checked and is believed to be accurate; however, no responsibility is assumed for clerical, typographical or proofreading errors, or omissions.

 RoHS Compliance. Where indicated, our products currently comply, to the best of our knowledge as of the date of this publication, with the requirements of the European Union's Directive on the Restriction of certain Hazardous Substances ("RoHS"), although the requirements of RoHS do not take effect until July 2006. These requirements may be subject to change. Please consult our website for current information.
- our website for current information.



Complete "Terms and Conditions of Sale" for product purchase and use are on Omron's website at http://www.components.omron.com - under the "About Us" tab, in the Legal Matters section.

ALL DIMENSIONS SHOWN ARE IN MILLIMETERS.To convert millimeters into inches, multiply by 0.03937. To convert grams into ounces, multiply by 0.03527.

OMRON ELECTRONIC COMPONENTS LLC 55 E. Commerce Drive, Suite B

Schaumburg, IL 60173

847-882-2288

Cat. No. J01C-E-01

01/07

Specifications subject to change without notice

Global - http://www.omron.com

OMRON ON-LINE

USA - http://www.components.omron.com

Printed in USA